

WORKING PAPERS

SKILLS FOR WORK AND LIFE 04/10/2016 N° 2016/06

INTEGRATING EARLY-LIFE SHOCKS AND HUMAN CAPITAL INVESTMENTS ON CHILDREN'S EDUCATION

Duque, Valentina Rosales-Rueda, María Sánchez, Fabio





INTEGRATING EARLY-LIFE SHOCKS AND HUMAN CAPITAL INVESTMENTS ON CHILDREN'S EDUCATION

Duque, Valentina Rosales-Rueda, María Sánchez, Fabio

CAF – Working paper N° 2016/06 04/10/2016

ABSTRACT

This study investigates how early-life conditions interact with subsequent human capital investments to influence future educational outcomes. To provide causal evidence, we exploit two sources of exogenous variation: i) variation in early-life environments resulting from a child's exposure to extreme rainfall and drought shocks in early-life; and ii), variation in subsequent investments resulting from the availability of conditional cash transfers (CCT) that promote investments in children's health and education.

Using Colombian administrative data, we combine a natural experiment with a regression discontinuity design using the CCT assignment rule. Results show that, although the CCT has an overall positive impact on children's educational outcomes, it does not have a differential effect on children exposed to early-life shocks; however, the overall effect of the program is large enough to mitigate the negative impact of the weather shock. These findings have important policy implications as they provide evidence of the role of social policies in closing gaps generated by early-life trauma.

Small sections of text, that are less than two paragraphs, may be quoted without explicit permission as long as this document is stated. Findings, interpretations and conclusions expressed in this publication are the sole responsibility of its author(s), and it cannot be, in any way, attributed to CAF, its Executive Directors or the countries they represent. CAF does not guarantee the accuracy of the data included in this publication and is not, in any way, responsible for any consequences resulting from its use.

© 2016 Corporación Andina de Fomento



INTERACCIONES DE CHOQUES EN EDAD TEMPRANA E INVERSIONES EN CAPITAL HUMANO: EVIDENCIA PARA COLOMBIA

Duque, Valentina Rosales-Rueda, María Sánchez, Fabio

CAF - Documento de trabajo N° 2016/06 04/10/2016

RESUMEN

Este estudio investiga cómo las condiciones en edad temprana interactúan con inversiones posteriores en capital humano que influyen en futuros resultados educativos. Utilizando datos administrativos para el caso colombiano, el estudio explota la variación exógena provenientes de dos fuentes; i) la variación en los entornos en edad temprana que resultan de la exposición de los niños a choques extremos de precipitación en la primera infancia; y ii), la variación en las inversiones posteriores resultantes de la disponibilidad de transferencias monetarias condicionadas (TCR) que promueven inversiones en salud y educación de los niños. El estudio combina un experimento natural con un diseño de regresión discontinua utilizando la regla de asignación de la TCR. Los resultados preliminares muestran que, aunque la TCR tiene un impacto positivo en los resultados educativos de los niños, no existe un efecto diferencial del programa en los niños expuestos a los choques en edad temprana. Sin embargo, el efecto general del programa es lo suficientemente grande como para mitigar el impacto negativo del choque climático. Estos resultados tienen importantes implicaciones políticas.

Small sections of text, that are less than two paragraphs, may be quoted without explicit permission as long as this document is stated. Findings, interpretations and conclusions expressed in this publication are the sole responsibility of its author(s), and it cannot be, in any way, attributed to CAF, its Executive Directors or the countries they represent. CAF does not guarantee the accuracy of the data included in this publication and is not, in any way, responsible for any consequences resulting from its use.

© 2016 Corporación Andina de Fomento

Integrating Early-Life Shocks and Human Capital Investments on Children's Education

Preliminary Draft*

Valentina Duque[†] Maria Rosales-Rueda[‡] Fabio Sanchez[§]

This Draft: October 4, 2016

Abstract

This study investigates how early-life conditions interact with subsequent human capital investments to influence future educational outcomes. To provide causal evidence, we exploit two sources of exogenous variation: i) variation in early-life environments resulting from a child's exposure to extreme rainfall and drought shocks in early-life; and ii), variation in subsequent investments resulting from the availability of conditional cash transfers (CCT) that promote investments in children's health and education. Using Colombian administrative data, we combine a natural experiment with a regression discontinuity design using the CCT assignment rule. Results show that, although the CCT has an overall positive impact on children's educational outcomes, it does not have a differential effect on children exposed to early-life shocks; however, the overall effect of the program is large enough to mitigate the negative impact of the weather shock. These findings have important policy implications as they provide evidence of the role of social policies in closing gaps generated by early-life trauma.

Keywords: Early-life influences, Human development, Social programs

JEL Codes: J13, O15, I38

^{*}We thank Javier Baez, Richard Akresh, Adriana Camacho, Atheendar Venkataramani, Miguel Urquiola, Anna Aizer, Marianne Bitler and participants at APPAM International 2016, University of Los Andes (Colombia), PAA 2016, the World Bank (Regional Study on Shocks and Poverty) and CAF (Capital Humano y Habilidades para la Vida y el Trabajo) seminars. We also thank Andres Cordoba, Isabel Hincapie, Isabela Munevar, and Tatiana Velasco for excellent research assistance. Funding for this work was generously provided by CAF. All errors are our own.

[†]vduque@umich.edu, University of Michigan

[‡]mfrosale@uci.edu, University of California, Irvine

[§]fasanche@uniandes.edu, University of Los Andes

1 Introduction

A growing body of research has shown that conditions experienced by age 5 influence individuals long-term outcomes, including education, income, and health (Almond and Currie, 2011; Barker, 1992; Cunha and Heckman, 2007). However, much less is known about whether the negative impacts of early-life shocks can be undone: Could the actions of parents or governments help mitigate those effects? This question is especially important in developing countries where more than 200 million children are at risk of not reaching their full potential due to poverty and other challenges (Currie and Vogl, 2013; Grantham-McGregor et al., 2007).

A priori, whether early-life shocks and investments can interact remains an open question. Theoretical models on human capital formation predict the existence of dynamic complementarities: investments at one stage of development may make subsequent investments more productive (Cunha and Heckman, 2007). However, some studies have actually found that returns can be more pronounced among vulnerable groups (Bitler et al., 2014; Havnes and Mogstad, 2011; Wherry and Meyer, 2015).

We contribute to the literature by investigating how early-life conditions interact with subsequent investments to influence long-term educational outcomes using Colombian administrative data. The lack of evidence of the interactions between initial endowments and subsequent investments can be partly explained by its endogenous relationship: child conditions and parental and government responses can be jointly determined with future outcomes by unobserved factors (e.g., preferences). As discussed in Almond and Mazumder (2013), to arguably estimate a causal link, one should identify a cohort exposed to exogenous variation in both early-life environments and in subsequent human capital investments. We address these challenges by exploiting two sources of arguably exogenous variation: i) variation in early-life conditions resulting from a child's exposure to weather shocks in the place of a child's birth and during his/her first years of life; and ii), variation in later life human capital investments resulting from the introduction of the conditional cash transfers program (CCT) in Colombia. Our results show that, although we find a negative and a positive impact from exposure to weather shocks and the CCT, respectively, on child's educational outcomes, there is little evidence of an interaction effect.

In particular, our first source of variation of early-life conditions comes from the occurrence of extreme weather events in Colombia during the 1990s: El Niño droughts of 1991-1992 and 1997-1998 and La Niña floods during 1998-2000. These shocks were particularly and unexpectedly intense and long in duration, and had tremendous impacts on the socio-economic conditions of the local communities. We exploit geographic and temporal

variation in rainfall-exposure at the municipality-month-year levels, in the place of a child's birth and during his/her early-stages as a natural experiment. We focus on these weather events for several reasons: i) they were exogenous; ii) they provide very large variation in early-life environments; and iii), they occurred right before the CCT program was launched and so they serve our identification strategy in terms of the timing of events affecting the same cohort.

The second source of variation that helps measure investments in children's health and education comes from the eligibility mechanism into Colombia's CCT program, Familias en Accion (FeA). FeA was targeted to the poorest households in the country based on a poverty index score (Sisben). We exploit the assignment rule to the program using a regression discontinuity design (RDD) that allows us to compare families on both sides of the cutoff that are similar in all their observable characteristics (including the likelihood of experiencing early-life shocks) except for their eligibility to the program. We focus on CCTs because these programs have become very popular in developing countries and they have been successful in promoting parental investments in children's health and education.

We then combine these two sources of variation using a natural experiment with a regression discontinuity framework. This strategy allows us to test the hypothesis of whether children who were born or lived through their early years in areas more affected by the rainfall-drought events of the 1990s, and who later received the CCT benefit, were able to catch up with children who received the benefit but who did not experienced the shock. In other words, we ask if the CCT helped mitigate to some extent the El Niño and La Niña negative effects.

We leverage several sources of large-scale administrative data in Colombia. First, we use the "Census of the poor" or Sisben I, which includes basic demographic and socioeconomic characteristics, as well as the poverty index score that targets families into the CCT, for the poorest 25 million individuals in Colombia. Using individual-level identifiers, we merged the Sisben with the master dataset of students in the public schools in Colombia obtained from the Ministry of Education and with data on all students taking the end-of-high school national exam, Icfes. Lastly, we merged these data with the information system on Familias en Accion beneficiaries. Rainfall information was obtained from the Colombian Institute of Meteorology and Climate Conditions (IDEAM), which is merged at the municipality-month-year levels. Given our research design, our sample includes all cohorts of children born in the 1990s in Colombia and our outcomes of interest are: i) age-appropriate grade completion (age-on track), ii) high school graduation, and iii) Icfes test score which is a national exam that all high school graduates take regardless of whether they intend to apply to college (this

¹Colombia's population is 48 million.

exam is similar to the SAT in the US).

This paper shows three set of findings. First, using the natural experiment, we show that exposure to weather shocks from in-utero up to age 3 undermines future human capital formation. In particular, our findings reveal that experiencing extreme weather events in early-life reduces age-on-track and HS graduation by 2.7% and 1.4% of the mean respectively, and Icfes scores by 0.07 standard deviations (SD). Results do not seem to be driven by potential sources of selection bias such as migration, fertility, and child mortality.

Second, using the RDD that employs the assignment rule to Familias en Accion based on the Sisben score, we show that receiving the CCT increases age-on-track, HS graduation, and Icfes by: 3.2%, 7.7%, and 0.18 SD, respectively.

Lastly, we investigate the scope of mitigation. We explore the marginal effect of receiving the cash transfer on children affected by weather shocks, net of the average effect of Familias en Accion. Results show little evidence that weather-affected children completely catch up with unaffected ones. This is observed by the lack of statistical significance in the interaction term. We do find, however, that affected children who receive Familias en Accion are able to overcome the negative effect of the weather shock. Hence, although they fair worse that unaffected children, the cash transfer does seem to help close the gap due to early-life inequality.

Our study complements three bodies of research. First, we contribute to an emerging literature exploring the interaction between two exogenous shocks on individual outcomes where the evidence is so far mixed. For instance, while Aguilar and Vicarelli (2012) found that Progresa, Mexico's CCT program was unable to mitigate the effects of extreme weather shocks (i.e., El Nino) on childrens health and cognitive development, Adhvaryu et al. (2015), using similar data for Mexico, found that Progress actually helped remediate the effect of extreme rainfall on educational attainment by almost 80%. Gunnsteinsson et al. (2014) for Bangladesh, also found that maternal and newborn vitamin A-supplementation helped reduce the negative effects of a tornado. For the case of Romania, Malamud et al. (2016) found that although children who experienced better early-life environments (due to access to abortion) and children who had access to better schools each had positive impacts on test scores, there was little evidence of a significant interaction between these two shocks. Lastly, Rossin-Slater and Wüst (2015) for Denmark, examined whether children who received two early-life investments (i.e., were enrolled in a home visiting program and then attended a child-care center) had larger returns compared to children who only received one of the investments. Results show that returns were actually similar across both cases, providing some evidence of substitution impacts across investments. A related body of research has also found differences in the returns of positive shocks in early-life across groups. For instance, Bhalotra and Venkataramani (2015) found that the long-term positive impacts of the introduction of antibiotics in the US in 1937 varied across Black men who were exposed to different levels of institutional segregation in their state of birth. Aizer and Cunha (2012) also found that, relative to older siblings, children who participated in Head Start had higher test scores and that these effects were greatest for children with the highest initial human capital endowments.

Second, our paper is also related to previous work discussing the disruptive effects of weather events on child development and long-run outcomes (Aguilar and Vicarelli, 2012; Baez et al., 2010; Currie and Rossin-Slater, 2013; Maccini and Yang, 2009; Pathania, 2007; Rocha and Soares, 2015; Rosales-Rueda, 2016; Shah and Steinberg, 2016). We contribute to this research by being one of the first papers to document the long-term impacts of weather shocks on individual outcomes using school administrative data. To our knowledge, most evidence has focused on examining short and medium-term impacts from early-life exposures on outcomes such as child's height, cognitive skills, and school enrollment (Aguilar and Vicarelli, 2012; Baez and Santos, 2008; Rosales-Rueda, 2016), and while a few have documented effects of rainfall on educational attainment (Maccini and Yang, 2009), little is known about effects on long-term achievement test scores.

The third literature that this paper refers to is the extensive research on the effects of CCTs on human capital. The World Bank in a recent review on the effects of CCTs concluded that, "CCTs have been successful in reducing poverty and encouraging parents to invest in the health and education of their children" (Fiszbein and Schady, 2009, pg. xi). Outcomes such as household's consumption, school enrollment, nutrition, child vaccinations, health care visits, and child's cognitive test scores have been positively affected by the cash benefit (Attanasio et al., 2005, 2006, 2005; Attanasio and Mesnard, 2006; Baez and Camacho, 2011; Macours et al., 2012; Paxson and Schady, 2007, and many others). Our study contributes to this growing body of research by showing novel evidence on the positive effects of CCTs on age-appropriate grade completion and end of high-school achievement test scores.

This paper is structured as follows. The next section describes the El Niño and La Niña weather shocks during the 1990s in Colombia as well as the conditional cash transfer program Familias en Accion. Section III presents the data sources, Section IV discusses the empirical methods, and Section V presents the results and robustness checks. Lastly, we provide some conclusions in Section VII.

2 Background

2.1 Weather shocks

Weather shocks are perhaps one the most adverse conditions faced by households in developing countries (Fay et al., 2015). Using data over the last half-century, Dell et al. (2012) showed that increases in temperature in poor countries were associated with substantial declines in economic growth, agricultural and industrial output, and induced political instability, while no effect was observed in developed nations. Weather shocks experienced early in life can be particularly harmful as research has documented significant declines on child's health, education, nutrition, and cognitive development (Currie and Vogl, 2013; Rosales-Rueda, 2016).

Recent trends in global climate change suggest that weather events like droughts and floods can become more frequent in the near future and that their intensity may be less predictable, thereby imposing bigger challenges for those living in vulnerable areas (Kovats et al., 2003). For instance, from 1987 to 1998, the average number of annual weather disasters was 195, while from 2000 to 2006, this number increased to 365 (Garlati, 2013). Gitay et al. (2013) estimated that between 1980 and 2012, damages and losses due to weather disasters amounted to \$2.6 trillion US dollars. Children bear a sizable proportion of the consequences from weather disasters. Compared with adults, they are more vulnerable to the direct and indirect consequences of severe weather events but often are left out of discussions. According to the World Health Organization, children suffer around 80% of the health damages from climate change. Also, Save the Children estimates that the number of children affected by natural disasters will increase from 66.5 million per year in late 1990's to 175 million per year in the next decade (Baker and Kyazze, 2008; Currie and Deschnes, 2016).

In this paper, we focus on two recent weather shocks that affected Colombia and the Pacific South America during the 1990s: El Niño 1991-1992 and 1997 and La Niña 1998-2000. We describe each of these episodes below.

2.1.1 El Niño 1991-1992 and 1997 and La Niña 1998-2000

El Niño and La Niña are complex weather patterns resulting from variations in ocean temperatures in the Equatorial Pacific.² El Niño and La Niña are opposite phases of what is known as the El Niño-Southern Oscillation (ENSO) cycle: while El Niño is characterized by unusually warm ocean temperatures, La Niña is associated with unusually cold ones. El Niño

²More information on El Niño and La Niña shocks can found here: http://oceanservice.noaa.gov/facts/ninonina.html.

produces droughts in the western coast of Central America, Mexico, and the northern South America, from Colombia to northern Brazil, whereas it causes floods and landslides in Peru, Ecuador, Bolivia, and Chile. The opposite pattern is observed during la Niña, which for the case of Colombia, it manifests in the form of intense floods (Hoyos et al., 2013). Moreover, although el Niño and La Niña are recurrent events, their cycles are irregular, making their timing and intensity hard to predict. For instance, the ENSO can vary in length from two to seven years (Kovats et al., 2003). To illustrate this point, Figure 1 shows the Southern Oscillation Index (SOI) anomalies for the last 60 years.

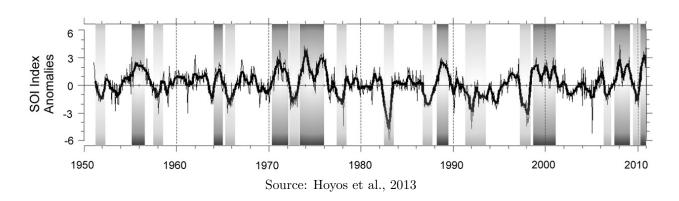


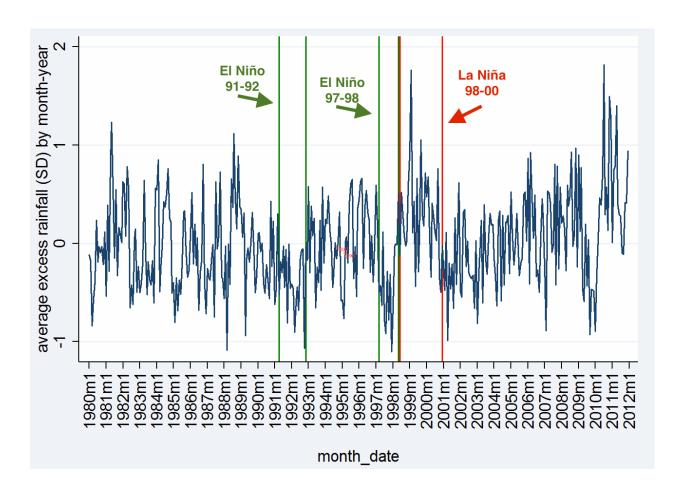
Figure 1: Southern Oscillation Index, 1951-2010

Compared to previous events in the twentieth century, El Niño droughts of 1991-1992 and 1997-1998 and La Niña floods of 1998-2000 were particularly and unexpectedly long in duration and strong in magnitude (see Figure 2). The 1991-1992 and 1997 El Niño events lasted 16 and 15 months, respectively (from April 1991 to July 1992 and from March 1997 to May 1998), while the 1998-2000 La Niña event lasted 31 months (from June 1998 to Dec 2000).

The 1991-92 drought was so strong and unexpected that it led to extremely low levels of water accumulation in the hydroelectric dams, resulting in a dramatic decline in power generation and in a 12-month period of daily electricity rationing across the country. The agricultural sector productivity was severely affected: In 1992, cotton, sorghum, and potatoes crops experienced productivity losses of 70%, 35% and 20%, respectively (Carvajal et al., 1999). In 1997-1998, the atypically intense El Niño droughts also led to numerous forest fires that affected around 90% of the country (IDEAM, 2002). The CAF (1998) estimated that the economic sectors more severely affected were electricity and water supply, agriculture, and health care services.

During 1998, a rapid transition between El Niño and La Niña occurred and drastic weather fluctuations affected different regions of the country, switching from strong droughts

Figure 2: Rainfall shocks



to devastating floods. Between the end of 1998 and throughout the year 2000, there were severe flooding and landslides associated with La Niña, which affected 769 municipalities (of the 1,100 in Colombia) in 22 departments (of the 33). The economic sectors more affected during these years were agriculture, infrastructure, and health care services.

2.2 Conditional cash transfer programs (CCTs)

Since the 1990s, many developing countries have implemented CCTs to reduce poverty and encourage parental investments in their children's health and education, and the evidence shows important improvements in these respects (Fiszbein and Schady, 2009). Familias en Accion (FeA) is Colombia's CCT program, which was launched in 2001 inspired by the Mexican CCT program Oportunidades.

FeA expanded rapidly in Colombia until 2010, when the program reached national coverage. The implementation of the program took place in three stages. In the first phase of FeA (the phase of interest in this paper), the program became available in 622 municipalities (out of the 1,098), which were deemed eligible to qualify for the program. The targeted municipalities could not be department capitals, had to have less than 100,000 inhabitants, a certain capacity of health and education infrastructure, up-to-date information systems of welfare recipients, and at least one bank (for the cash benefit to be transfered to program beneficiaries).

The program started with approximately 600,000 beneficiary households between 2001 and 2004.³ Since 2005, the program was expanded to include other vulnerable populations such as the forcefully displaced families⁴, as well as poor households in departmental capitals and households in municipalities that were now able to offer the required health, education, and bank services (i.e., developed their own infrastructure or where close in distance to towns that had the required public services).

As of 2007, the program expanded to municipalities with more than 100,000 inhabitants to include other deprived urban areas. Today, FeA operates nationwide, serves around three million families, and constitutes the largest social investment in Colombia (Attanasio et al., 2012, 2010; Baez and Camacho, 2011; DPS-DNP, 2013). Research examining the effects of Familias en Accion has found positive impacts on household's consumption and on children's health and educational outcomes (Attanasio et al., 2005, 2010, 2005; Attanasio and Mesnard, 2006; Baez and Camacho, 2011) and the magnitudes of these effects are within the range of those found in the literature of CCTs (Fiszbein and Schady, 2009).

FeA provides two types of incentives: 1) health and nutrition transfers for families with children below age 7, conditional on regular medical check-ups; and 2), education transfers for families with children between 7 and 18 years of age, conditional on regular school attendance (minimum required attendance is 80%).

Eligibility to FeA is based on Sisben ("Sistema de Identificacion de Beneficiarios"), a poverty index score. The Sisben index, which ranges from 0 (poorest) to 100 (less poor), is calculated using a proxy means test based on a household's characteristics such as consumption of durable goods, head of household's education, and current income. According to their Sisben score, households are divided into 6 levels, of which FeA exclusively targets the poorest one (Sisben level 1), while other social programs such as subsidized health care

³Colombia's population is 48 million.

⁴Forced displacement has been one of the most dramatic consequences of the armed conflict in Colombia. The total displaced population in the country reached over 3.5 million since 1997, 8% of the total population (United Nations High Commissioner for Refugees, 2010). Displaced groups tend to have very low socioeconomic indicators, including educational attainment and health status.

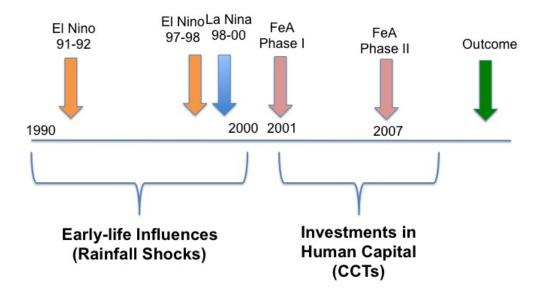
or retirement pensions, usually target levels 1 and 2.⁵ Table 1 shows the Sisben score cutoffs that determine eligibility to the program (note that the thresholds vary for rural and urban regions).

Table 1: Urban and Rural SISBEN I Cutoffs

Group	Urban	Rural
1 (poorest)	0-36	0-18
2	37 - 47	19-30
3	48- 58	31 - 45
4	59-69	46-61
5	70-86	62-81
6 (less poor)	87-100	82-100

Source: Departamento Nacional de Planeacion.

Figure 3: Research Design



⁵The fact that FeA only targets level 1 while other programs target levels 1 and 2, actually represents a strength of our identification strategy as there is little change in eligibility to other social programs that could be confounded with FeA.

3 Data

3.1 Administrative sources

The richness of the data is one of the major strengths of this study. We merge four sources of administrative data that are: i) the "universe of the poor" or SISBEN I, ii) public schools records (R-166 data), iii) end of high school test scores known as the Icfes national exam records, and iv), the system of beneficiaries of Familias en Accion. Below, we describe each of these sources.

3.1.1 The "Universe of the Poor": the SISBEN

We use the core data of Sisben I that was collected from 1993 to 2003.⁶ This dataset includes rich demographic and socioeconomic information on over 25 million individuals –the poorest in the country. The Sisben represents the main dataset in this study, as it allows us to identify both the eligible and non-eligible households for Familias en Accion. To link individuals from other datasets to the Sisben, we use thier individual identifiers such as full names (first and middle names and fathers' and mothers' maiden names), birth dates (day, month, year), and national ID numbers (type of document and number), which were all available for each of the different sources. Hence, all the information is centralized around the Sisben.

3.1.2 The Universe of Students in Colombia's Public Schools: the R-166

The second source is the core database of the Ministry of Education. This dataset began in 2004 with the 'Resolution 166' of 2004 that mandated the Ministry to collect and report detailed information on the school progression of all students enrolled in the public school system in Colombia, starting in the first year a child entered the school system (e.g., first grade) up to high school graduation (or drop-out). In this paper, we use the universe of students in R-166 from 2005 to 2015. The dataset provides key educational outcomes that capture a child's performance in the school system for a sample of approximately 85 million student-year observations. A unique advantage of using the R-166, is that it includes the exact municipality of birth for each student, which is not available in any other administrative dataset.

⁶The subsequent waves of Sisben, II and III, were collected in 2005 and in 2010, respectively.

⁷More information on this resolution is found here: http://www.mineducacion.gov.co/1759/w3-article-163147.html.

3.1.3 The End-of-High School Exam: the Icfes

The Icfes is the national high school exit exam administered by the *Instituto Colombiano* para el Fomento de la Educacion Superior. The Icfes is similar to the SAT in the US. It is taken by high school seniors regardless of whether they intend to apply to college and it includes separate tests on math, Spanish, social studies, sciences, and an elective subject. We use information from all students who took this exam from 2000 to 2014 (approximately one million observations).

3.1.4 The System of Beneficiaries of Familias en Accion

The dataset of Familias en Accion beneficiaries is a longitudinal census of the universe of program participants. It includes detailed information such as demographic and socioeconomic characteristics, the amount transferred (\$) to a family, the type of benefit (education or health) that a child receives, a family's exposure to the program (measured in months), etc. We use data from the first phase of FeA, which covers the period from 2001 to 2004 and which includes records of 2.8 million individuals.

3.2 Rainfall data

The data on rainfall comes from the Colombian Institute of Meteorology and Climate Conditions (IDEAM), which registers rainfall levels in each of the 1,100 municipalities in Colombia since 1980.⁸ To identify rainfall shocks, we focus on el Niño (droughts) and la Niña (floods) events during the 1990s. For ease of interpretation, we define rainfall shocks as whether the standardized precipitation (in mm) in a particular month and municipality exceeded the historical standardized mean precipitation in that municipality and in that month by plus/minus one standard deviation or more. In other words, we consider both flood and droughts as being a similar shock. This categorization has been widely used in previous studies on weather conditions and climate change (Guerreiro et al., 2008; Seiler et al., 2002). The rainfall dataset is merged to the administrative datasets at the municipality-month-year levels.

3.3 Sisben Manipulation and Sample of Interest

Sisben Manipulation. A key identification assumption of the RD design is that individuals have imprecise control over their Sisben score; in other words, that individuals are

⁸To determine a municipality rainfall level, the authors construct a weighted average of the rainfall levels from the closest IDEAM stations to the municipalities, which are weighted by the distance from each station to the municipality node.

randomly assigned around the cutoff.⁹ Camacho and Conover (2011) documented that manipulation of Sisben was a relatively common practice among politicians in Colombia, who exchanged Sisben-related benefits for votes in the local elections. In particular, the authors found that this practice occurred in the rural areas, where Law enforcement was weak, and around the cutoff between Sisben levels 2 and 3, where the bundle of social benefits becomes more generous. In addition, the authors found little evidence that suggests that this strategic practice occurred in urban settings.

Although the relevant cutoff in this study is that between Sisben levels 1 and 2 (that affect eligibility to FeA), we carefully check if the Sisben score, the running variable, is being manipulated in the assignment of families around the threshold. Figure 5 shows the distribution of Sisben by urban and rural areas. A visual inspection suggests some evidence of manipulation between levels 1 and 2 in the rural areas (Panel B). In particular, we find a heap on the density of families around the threshold from group 1 to group 2, while this is not observed in urban areas. Based on this finding, we perform all our analyses focusing on households living in urban areas.

Sample of Interest. We restrict our data to children who were born between 1988 and 2000 in Colombia, who have information on their municipality of birth, whose families live in urban areas and are either in Sisben level 1 (eligible to FeA) or in Sisben level 2 (non-eligible) We focus on these cohorts because they were eligible for FeA phase I at an early-enough stage (i.e., previous cohorts were too old to receive the transfer) and because their early-years coincided with the occurrence of El Niño and La Niña events of 1991-92 (drought), 1997-98 (drought), and 1998-2000 (floods). Subsequently after the last weather shock of 2000, children and their families were exposed to the introduction of the cash transfer program in 2001.

3.4 Period of exposure to early-life shocks

Following the literature in developmental psychology, epidemiology, and more recently in economics on sensitive periods for skill formation (Gluckman and Hanson, 2005; Heckman, 2008; Knudsen et al., 2006; Thompson and Nelson, 2001), we focus on specific periods of a child's early life, which we defined as in utero (9 months before birth) and early childhood years (ages 0-3). We use both the date of birth and the municipality of birth to identify these

⁹Two other important identification assumptions are: i) monotonicity (i.e., the Sisben score crossing the cutoff cannot simultaneously cause some families to take up and others to reject the cash transfer.) ii) Excludability (the Sisben score crossing the cutoff cannot impact the outcomes except through impacting receipt of FeA). These assumptions imply that we are estimating a Local Average Treatment Effects for the compliers (Lee and Lemieux, 2010).

stages. For example, in-utero exposure is determined by counting backwards 9-months since a child's month of birth in the municipality of birth. Exposure in early childhood would cover the first 3 years of life (starting in the month after birth +36 months). Exposure to rainfall shocks captures whether a shock occurred in a given month during each of these developmental stages in the municipality of birth.

3.5 Outcome Variables

The following list describes the outcomes of interest:

- 1. **Age on track:** a dummy variable, takes the value of one when a child has completed the appropriate years of schooling for his/her age and zero otherwise.¹⁰ Seventy-five percent of students are on track for their age (Table 2).
- 2. **High school graduation:** a dummy variable, takes the value of one when an individual has finished high school and zero otherwise. Sixty-five percent of students graduate from high school (Table 2).
- 3. **Icfes score:** end of high school test score that averages over all subjects. This is a high stake exam as it significantly influences admissions to college. It varies between 0 and 100, with a mean of 44 and a standard deviation of 5.5 (Table 2).

The sample of interest varies by outcome measure. In the case of Icfes test scores, it includes more than 100,000 students between 16 and 24 years of age while in the case of school progression, the sample includes around 800,000 individuals.

3.6 Descriptive Statistics

Table 2 shows summary statistics on all children born between 1988 and 2000, whose families are either eligible (Sisben level 1) and non-eligible (Sisben level 2) to receive Familias en Accion. Overall, we find that children in Sisben level 1 and 2 come from disadvantaged households. For instance, only 30% come from families where the parents are married, 80% live in households where the head has primary education or less. Unsurprisingly, families who are not eligible to receive FeA tend to have, on average, higher levels of education, better dwelling conditions, a smaller household size, and children in these families tend to achieve better educational outcomes compared to those in Sisben level 1.

Regarding exposure to the 1990's El Nino and La Nina events, around 88% of CCT eligible and non-eligible children experienced at least one month of extreme weather shocks

¹⁰By law, all children must start the school cycle prior to age 8.

from conception up to age 3. On average, they were exposed to around 5 months of shocks during early-life (with a standard deviation of 3.6 months).

4 Methods

We conduct our empirical analysis in three steps. First, we exploit the geographic and cohort variation in exposure to early-life weather shocks using a natural experiment approach, which allows us to estimate the impact of early disadvantage. Second, we use a regression discontinuity design to estimate the effects of human capital investments. Third, we combine these two sources of variation to estimate the interactions between early-life shocks and subsequent human capital investments.

4.1 Effects of Early-life Shocks on Human Capital

The first step is to estimate how exposure to early life shocks affected later human capital outcomes for our sample of interest. Using a natural experiment design we estimate the following regression:

$$Y_{ijtm} = \beta_0 + \sum_{k=conception}^{k=age3} \delta_k Rainfall Shock_{jtm}^k + \beta \mathbf{X_i} + \alpha_{\mathbf{j}} + \alpha_{\mathbf{t}} + \alpha_{\mathbf{m}} + \epsilon_{\mathbf{ijtm}}$$
(1)

where Y_{ijtm} is the outcome of child i who is born in municipality j, in year t, and in month m. $RainfallShock_{ijtm}$ represents the number of months of exposure to rainfall shocks during el Niño events of 91-92 and 97-98 and la Niña event of 98-00, during the period from conception and up to age 3. Thus, δ_k captures the marginal effect per one month of exposure in each developmental stage of interest. \mathbf{X} is a matrix that includes socio-demographic characteristics of a child and family such as gender, age, mother's age, education, and marital structure, household size, access to water/sewage, and year of Sisben interview. The terms $\alpha_j, \alpha_t, \alpha_m$ denote municipality, year, and month of child's birth fixed effects that help capture time invariant municipality-level characteristics and shocks that are common to all children born in a given year and month. Lastly, ϵ represents the random error term. To address potential spatial and time correlation, we cluster standard errors at the province level. ϵ

The main identifying assumption required to consistently estimate the effects of rainfall shocks on children's outcomes is the independence between the error term and the shock,

¹¹Information on race/ethnicity is unavailable in the Sisben data.

¹²Our results are robust to the inclusion of province-specific linear and quadratic time trends, which help control, for instance, for province level differences in economic development or investments in public goods.

after controlling for municipalities and cohort fixed effects, and individual characteristics. We provide some evidence on this by examining the presence of sorting of families into rainfall shocks. Table 3 shows the association between family socio-demographic characteristics and exposure to negative shocks across different childhood periods. Results show little evidence that families of certain characteristics may be more likely to experience the events of El Niño and La Niña, providing support for our identification strategy.

4.2 Effects of Investments on Human Capital

Second, we explore whether participating in FeA affected children's long-term human capital. Since participation in FeA is endogenous, we exploit the fact that eligibility into the program is determined by a household's poverty score.

Figure 4 shows program take-up by Sisben score.¹³ We find that: (i) the jump in the probability of participating in the program is of 30 percentage points around the cutoff; (ii) among those who are eligible, between 52% and 65% participate in FeA; and (iii) among those who are not eligible to receive FeA, between 20% and 3% actually receive the cash transfer. Given this imperfect compliance, we use a fuzzy RD design (instead of a sharp design) that exploits the Sisben assignment rule as an instrument for FeA participation.¹⁴ Equation 2 describes the first stage:

$$FeA_{ijtm} = \pi_0 + \omega T_i + \lambda g(S_i - c) + \beta \mathbf{X_i} + \alpha_{\mathbf{j}} + \alpha_{\mathbf{t}} + \alpha_{\mathbf{m}} + \upsilon_{\mathbf{ijtm}}$$
(2)

where FeA_{ijtm} represents FeA take-up and T denotes if a child/family i is eligible to participate based on whether their Sisben score S is below the relevant cutoff point c ($T_i = 1$ if $S_i < c$ and $T_i = 0$, otherwise). The function g(.) is a parametric but flexible function of a family's Sisben score relative to the cutoff. Following Lee and Lemieux (2010), we allow this function to be different at both sides of the cutoff. To determine the optimal bandwidth, we employ the bandwidth selector procedure proposed by Imbens and Kalyanaraman (2012).

Lastly, equation 3 describes the second stage regression:

$$Y_{ijtm} = \beta_0 + \gamma \widehat{FeA}_{ijtm} + \varphi f(S_i - c) + \beta \mathbf{X_i} + \alpha_j + \alpha_t + \alpha_m + \varepsilon_{ijtm}$$
(3)

where γ is the coefficient of interest that captures the causal effect of participation in FeA on children's human capital.

We examine whether there are significant differences in observable characteristics across

¹³The cut-off Sisben score for group 1 has been normalized to 0.

¹⁴Previous studies examining the effects of FeA have also used the Sisben score as an instrument for program participation (Baez and Camacho, 2011).

families in the left and right of the cutoff. We estimate reduce-form regressions of each covariate on being eligible to FeA. We find that individuals around the cutoff are similar in observable characteristics. Moreover, Figure 6 provides further support that suggests no discontinuities on individual covariates around the cutoff.

4.3 Interaction between Early-life Shocks and Investments

The final set of analyses investigates whether the negative shocks in early-life can be mitigated by subsequent human capital investments. Equation 4 describes the model that allows us to measure the interaction between FeA and rainfall shocks:

$$Y_{ijtm} = \beta_0 + \sum_{k=conception}^{k=age3} \delta_k RainfallShock_{jtm}^k + \gamma \widehat{FeA}_{ijym} + \varphi f(S_i - c)$$

$$+ \sum_{k=conception}^{k=age3} \tau_k RainfallShock_{jtm}^k * \widehat{FeA}_{ijtm} + \beta \mathbf{X_i} + \alpha_{\mathbf{j}} + \alpha_{\mathbf{t}} + \alpha_{\mathbf{m}} + \xi_{\mathbf{ijtm}}$$

$$(4)$$

 δ_k measures the impact of exposure to weather shocks in early stage k for children who did not receive the CCT, while γ measures the effect of the CCT for those who did not suffer early-life climate shocks. The parameter of interest is τ_k that captures the differential effect of FeA for those who suffered negative rainfall shocks in early-life. Comparing the combination of γ and τ_k with δ_k allows us to determine whether children affected by early-life shocks who received the CCT are able to overcome the negative effects of early disadvantage.

We address a potential threat to the validity of this strategy. We examine whether the probability of experiencing negative shocks early in life is differentially distributed across the FeA eligibility cutoff, which could be confounded with the interaction. To address this concern, we check whether the probability of being eligible to FeA (or being on the left of the cutoff) is associated with experiencing negative shocks at the different developmental periods. Table 6 shows that children in families who are eligible to FeA are not necessarily more likely to experience negative rainfall shocks.

5 Results

5.1 The Effects of Early-life Shocks on Human Capital

Table 4 shows the impacts of early life exposure to rainfall shocks on children's outcomes. We present the effects for the full sample (children in Sisben levels 1 and 2, column 1) as well as for the sample in the optimal bandwidth for the RD (column 2). Following the literature

on early life shocks and human capital, we also examine the effects of rainfall shocks by trimester of prenancy and during early childhood.

Overall, we find that exposure to El Niño and La Niña events have a negative impact on children's education, which confirms that these shocks are an important source of long-term disadvantage. Results show that experiencing these shocks during the third trimester of pregnancy and up to age 3 is particularly harmful: a child exposed to El Niño and La Niña, which on average is a one month of high rainfall/drougths in the third trimester in utero and 4 months in early childhood, experiences a 2.7% fall in the probability of adequate grade progression, a 1.5% decline in the probability of high school completion, and a 0.07 SD fall in the Icfes exam. These estimates are consistent with those in the literature. For instance, Duque (2016) examined the effects of violence in Colombia and found that, children in low educated families (similar to our sample) who were exposed to violence in Colombia during their early years, experienced a 6.3% decline in high school completion and a 0.02 SD decline in the Icfes exam.

5.2 The Effects of Investments on Human Capital

Table 5 shows the effect of receiving FeA on educational outcomes accounting for the endogeneity of participating in the program using the fuzzy RDD approach described in section 4. Overall, we find consistent evidence that receiving the CCT improved children's educational attainment and achievement scores. In particular, participation in the program improves age-appropriate grade progression by 3.3%, increases high school completion by 7.7%, and raises the Icfes score by 0.15 SD. This estimates are consistent with those found in previous research on the effects of CCTs and school outcomes (Fiszbein and Schady, 2009). Interestingly, little research has examined the long-term effects on achievement test scores. To our knowledge, the only evidence on comes from Baez and Camacho (2011) who performed a similar strategy to ours (RD framework using the Sisben score as an instrument for FeA take-up) but found no effect (or actually negative impacts) of the program. Two differences between this study and theirs is that we employ a longer period of analysis, from 2000 to 2014, while the authors focus on fewer years of Icfes, and we focus on students in urban sectors while they examine rural and urban areas.

Because the CCT promotes school attendance and improves school completion, we acknowledge that the marginal student who is more likely to complete high school (and thus take the test) due to participation in the program may be different to those who would have finished high school regardless of the CCT. For instance, if those students induced to remain in high school have lower ability, our estimates on the Icfes score are likely to be a lower

bound estimate of true impact.

5.3 The Interaction between Early-life Shocks and Investments

Table 7 displays the results on the interaction. We first show a model that controls for both the shock and the investment (columns 1 and 2), then we add the interactions between FeA and overall exposure to the shock (column 3), and between FeA and the relevant periods of exposure (columns 4 and 5). To facilitate the interpretation of our results, in the bottom of the Table we present calculations of the effect sizes for three types of children: those who were only exposed to the rainfall shocks, those who were only exposed to the CCT, and those who were exposed to both.

Overall, participation in FeA does not seem to have differential effects for children who experienced early life weather shocks, as shown by the lack of statistical significance and the small magnitude of most of the interaction coefficients. Perhaps, the only exception is for the age-appropriate grade progression outcome where the interaction between rainfall exposure during the trimester 3 and FeA is positive and statistically significant, suggesting that FeA participation may have an additional positive benefit for children who experienced the shock late in pregnancy. However, the interactions are no longer significant and smaller for longer-term outcomes such as high school completion and end of high school test scores.

The evidence in Table 7 also reveals three findings. First, the positive effect of FeA is robust both in terms of significance and magnitude to controlling for exposure to shocks early in life. Similarly, the negative impacts of weather shocks on children's educational outcomes, their significance and the timing of sensitive periods are similar and robust across specifications. Lastly, for all three outcomes, the positive impact of the program is large enough to undo the disadvantage from early-life rainfall shocks. This translates into a smaller gap between children with lower endowments due to the shock and other children not affected by the shock. For example, the gap in the Icfes exam between children who were only exposed to the shocks and children only exposed to the cash transfers, is 0.28 SD (-0.09 vs. 0.17 SD in column 4). In contrast, the gap between children who experienced both the negative shock and received FeA versus children only exposed to the transfer is 0.09 SD (0.08 vs. 0.17).

6 Robustness Checks: Potential sources of selection bias

A complicating factor in the study of the impacts of early-life shocks on long-term individual outcomes is that shocks may not only have a scarring effect on affected cohorts, but may also induce selection through sorting, migration, fertility, or mortality (Almond, 2006; Bozzoli et al., 2009). In this section, we analyze whether the effects of El Niño and La Niña shocks induce biases of these nature.

6.1 Mobility

Families living in weather-affected municipalities may be more likely to migrate in response to the shock. If those who migrate differ to those who stay in terms of their observable characteristics (e.g., education), this could lead to an overestimate of the effect of the weather shock on the outcome. To test for selective mobility within Colombian municipalities, we quantify the proportion of migrants in our analysis, and we examine how rainfall affects their likelihood of migrating.

We define migrants as those who were born in a different municipality to where they were sampled in the Sisben data. Following this definition, we find that 30% of the sample are migrants. Second, we compare the characteristics of migrants vs. non-migrants. Appendix Tables A.1 and A.2 show very similar household and children characteristics between these two groups. Third, we turn to a more formal analysis of selective migration by estimating the effects of the shock on the probability of migration. Appendix Table A.3 shows little evidence that the shock is related to changes in migration. However, the fact that we find little evidence on the full sample does not rule out completely this concern since still there may some groups more or less likely to respond to these conditions and these specific responses are not detected in the full sample. We are in the process of exploring this issue.

6.2 Fertility

Women's fertility decisions – total fertility and the timing of pregnancy – can also be affected by weather events. To test for selective fertility, we examine whether El Niño and La Niña events are associated with a woman's fertility decisions across her observable characteristics. In particular, we focus on the number of children that have been born and the timing (in months) between each child. We will also interact the occurrence of shocks with mother's characteristics. As shown in Appendix Table A.4, there is little evidence of differential fertility responses between women affected and unaffected by rainfall shocks.

6.3 Mortality

The estimates of early-life shocks may also be affected by selection on mortality both at birth and during early childhood: weather shocks are likely to increase the chances of dying for those with weaker health endowment (see, for example, Almond (2006)). To test how El Niño and La Niña affect child mortality, we provide evidence on how changes in weather conditions affect the sex ratio and the cohort size, two key demographic indicators. We use Census data for 2005 as it provides information on the total population (the Sisben data only includes information on the poorest households). Consistent with the finding that there is little selective survival, results in Table A.5 showed that rainfall shocks during pregnancy and early childhood are not associated with the sex ratio or the cohort size.

7 Conclusions

This paper provides one of the first pieces of evidence on the interaction between early-life shocks and later human capital investments exploiting a natural experiment with a regression discontinuity design for Colombia. Results show little evidence that FeA has differential effects on children who experienced early life weather shocks. However, children exposed to weather shocks who also received the CCT seem to be able to overcome the adverse effects caused by El Nino and La Nina events, as well as partially catch-up with the unaffected ones who only received the transfer.

In particular, our results show that exposure to rainfall and drought events in utero and in early childhood reduced age-on-track by 2.7%, the probability of high school graduation by 1.4%, and end-of-HS-exam by 0.07 SD. In contrast, the effects of the CCT on these three outcomes were 3.2%, 7.7%, and 0.18 SD, respectively. These findings are consistent with two recent studies showing little empirical evidence on dynamic complementarity exploiting natural experiments combined with a regression discontinuity (Aguilar and Vicarelli, 2012; Malamud et al., 2016).

Our results are policy relevant in several dimensions. First, weather shocks are becoming more prevalent in developing countries threatening children's development (The Future of Children, 2016). Second, CCTs represent a key component of safety nets in developing countries with 26 countries actively implementing them (World Bank, 2015). Therefore, learning about its potential mitigating impacts on certain groups is important on its own. Third, while the CCT did not fully compensate weather-affected children's educational outcomes, it seemed to have helped closing the gaps in early-life inequality.

In terms of dynamic complementarities, this paper provides little evidence in that direc-

tion. However, as discussed by Malamud et al. (2016), our reduce-form estimates are not a sufficient test that allows us to reject the presence of dynamic complementarities given that we only estimate reduce-form estimates, which only capture the net effect and does not allow us to disentangle within households endogenous responses.

References

- Adhvaryu, A., T. Molina, A. Nyshadham, and J. Tamayo (2015). Recovering from early life trauma: Dynamic substitution between child endowments and investments. *Unpublished Manuscript*.
- Aguilar, A. and M. Vicarelli (2012). El nino and mexican children: medium-term effects of early-life weather shocks on cognitive and health outcomes.
- Aizer, A. and F. Cunha (2012). The production of human capital: Endowments, investments and fertility. *NBER Working Paper* (w18429).
- Almond, D. (2006). Is the 1918 influenza pandemic over? long-term effects of in utero influenza exposure in the post-1940 us population. *Journal of Political Economy* 114(4), 672–712.
- Almond, D. and J. Currie (2011). Human capital development before age five. *Handbook of Labor Economics* 4, 1315–1486.
- Almond, D. and B. Mazumder (2013). Fetal origins and parental responses. Annu. Rev. Econ. 5(1), 37-56.
- Attanasio, O., E. Battistin, and A. Mesnard (2012). Food and cash transfers: evidence from colombia. *The Economic Journal* 122(559), 92–124.
- Attanasio, O., E. Fitzsimmons, and A. Gomez (2005). The impact of a conditional education subsidy on school enrollment in colombia. *The Institute of Fiscal Studies, Report Summary Familias* 1.
- Attanasio, O., E. Fitzsimons, A. Gomez, M. I. Gutierrez, C. Meghir, and A. Mesnard (2010). Children?s schooling and work in the presence of a conditional cash transfer program in rural colombia. *Economic development and cultural change* 58(2), 181–210.
- Attanasio, O., E. Fitzsimons, A. Gomez, D. Lopez, C. Meghir, and A. Mesnard (2006). Child education and work choices in the presence of a conditional cash transfer programme in rural colombia.
- Attanasio, O., L. C. Gómez, P. Heredia, and M. Vera-Hernandez (2005). The short-term impact of a conditional cash subsidy on child health and nutrition in colombia.
- Attanasio, O. and A. Mesnard (2006). The impact of a conditional cash transfer programme on consumption in colombia. *Fiscal studies* 27(4), 421–442.

- Baez, J. E. and A. Camacho (2011). Assessing the long-term effects of conditional cash transfers on human capital: evidence from colombia. World Bank Policy Research Working Paper Series, Vol.
- Baez, J. E., A. de la Fuente, and I. Santos (2010). Do natural disasters affect human capital? an assessment based on existing empirical evidence. Technical report, Institute for the Study of Labor (IZA).
- Baez, J. E. and I. V. Santos (2008). " on shaky ground: The effects of earthquakes on household income and poverty.
- Baker, L. and A. Kyazze (2008). In the face of disaster: Children and climate change.
- Barker, D. J. P. (1992). Fetal and infant origins of adult disease. British Medical Journal London.
- Bhalotra, S. R. and A. Venkataramani (2015). Shadows of the captain of the men of death: Early life health interventions, human capital investments, and institutions. *Human Capital Investments, and Institutions (August 8, 2015)*.
- Bitler, M. P., H. W. Hoynes, and T. Domina (2014). Experimental evidence on distributional effects of head start. Technical report, National Bureau of Economic Research.
- Bozzoli, C., A. Deaton, and C. Quintana-Domeque (2009). Adult height and childhood disease. *Demography* 46(4), 647–669.
- Camacho, A. and E. Conover (2011). Manipulation of social program eligibility. *American Economic Journal: Economic Policy* 3(2), 41–65.
- Cunha, F. and J. Heckman (2007). The technology of skill formation. *The American Economic Review* 97(2), 31–47.
- Currie, J. and O. Deschnes (2016). Children and climate change: Introducing the issue. *The Future of Children* 22(1), 3–10.
- Currie, J. and M. Rossin-Slater (2013). Weathering the storm: Hurricanes and birth outcomes. *Journal of Health Economics*.
- Currie, J. and T. Vogl (2013). Early-life health and adult circumstance in developing countries. *Annu. Rev. Econ* 5, 1–36.

- Dell, M., B. F. Jones, and B. A. Olken (2012). Temperature shocks and economic growth: Evidence from the last half century. *American Economic Journal: Macroeconomics* 4(3), 66–95.
- DPS-DNP (2013). Rediseno del programam familias en accion: Documento operativo tecnico. Technical report, DPA-DNP.
- Duque, V. (2016). The hidden costs and lasting legacies of violence on education: Evidence from colombia.
- Fay, M., S. Hallegatte, M. Bangalore, T. Kane, J. Rozenberg, A. Vogt-Schilb, U. Narloch, L. Bonzanigo, and D. Treguer (2015). Shock Waves: Managing the impacts of climate change on Poverty. World Bank Publications.
- Fiszbein, A. and N. Schady (2009). Conditional cash transfers: A world bank policy research report'. World Bank.
- Garlati, A. (2013). Climate change and extreme weather events in latin america: An exposure index.
- Gitay, H., S. Bettencourt, D. Kull, R. Reid, K. McCall, A. Simpson, and M. Fay (2013). Building resilience: Integrating climate and disaster risk into development. *The World Bank Group experience. Report* (82648).
- Gluckman, P. and M. Hanson (2005). The fetal matrix: evolution, development and disease. Cambridge University Press.
- Grantham-McGregor, S., Y. B. Cheung, S. Cueto, P. Glewwe, L. Richter, B. Strupp, I. C. D. S. Group, et al. (2007). Developmental potential in the first 5 years for children in developing countries. *The lancet* 369(9555), 60–70.
- Gunnsteinsson, S., A. Adhvaryu, P. Christian, A. Labrique, J. Sugimoto, A. A. Shamim, and K. P. West Jr (2014). Resilience to early life shocks.
- Havnes, T. and M. Mogstad (2011). No child left behind: Subsidized child care and children's long-run outcomes. *American Economic Journal: Economic Policy* 3(2), 97–129.
- Heckman, J. J. (2008). Schools, skills, and synapses. Economic inquiry 46(3), 289–324.
- Imbens, G. and K. Kalyanaraman (2012). Optimal bandwidth choice for the regression discontinuity estimator. *Review of Economic Studies* 79(3).

- Knudsen, E. I., J. J. Heckman, J. L. Cameron, and J. P. Shonkoff (2006). Economic, neurobiological, and behavioral perspectives on building america?s future workforce. *Proceedings of the National Academy of Sciences* 103(27), 10155–10162.
- Kovats, R. S., M. J. Bouma, S. Hajat, E. Worrall, and A. Haines (2003). El niño and health. *The Lancet* 362(9394), 1481–1489.
- Lee, D. S. and T. Lemieux (2010). Regression discontinuity designs in economics. *Journal of economic literature* 48(2), 281–355.
- Maccini, S. and D. Yang (2009). Under the weather: Health, schooling, and economic consequences of early-life rainfall. *The American Economic Review 99*(3), 1006–26.
- Macours, K., N. Schady, and R. Vakis (2012). Cash transfers, behavioral changes, and cognitive development in early childhood: evidence from a randomized experiment. *American Economic Journal: Applied Economics* 4(2), 247–273.
- Malamud, O., C. Pop-Eleches, and M. S. Urquiola (2016). Interactions between family and school environments: Evidence on dynamic complementarities? *NBER Working Paper* (w22112).
- Pathania, V. (2007). The long run impact of drought at birth on height of women in rural india. Work. Pap., UC Berkeley.
- Paxson, C. and N. Schady (2007). Cognitive development among young children in ecuador the roles of wealth, health, and parenting. *Journal of Human resources* 42(1), 49–84.
- Rocha, R. and R. R. Soares (2015). Water scarcity and birth outcomes in the brazilian semiarid. *Journal of Development Economics* 112, 72–91.
- Rosales-Rueda, M. (2016). Impact of early life shocks on human capital formation: Evidence from el nino floods in ecuador.
- Rossin-Slater, M. and M. Wüst (2015). Are different early investments complements or substitutes? long-run and intergenerational evidence from denmark.
- Shah, M. and B. M. Steinberg (2016). Drought of opportunities: Contemporaneous and long term impacts of rainfall shocks on human capital.
- Thompson, R. A. and C. A. Nelson (2001). Developmental science and the media: Early brain development. American Psychologist 56(1), 5.

Wherry, L. R. and B. D. Meyer (2015). Saving teens: using a policy discontinuity to estimate the effects of medicaid eligibility. *Journal of Human Resources*.

8 Tables and Figures

Table 2: Sample of Descriptive Statistics

	Full sample		CCT
		Eligible	Not elegible
Household head charac	teristics		
Age	40.36	40.58	40.19
	[13.01]	[13.31]	[12.75]
Gender (female)	0.271	0.272	0.269
No education	0.186	0.307	0.091
Primary	0.652	0.609	0.685
Married	0.308	0.248	0.354
Cohabiting	0.428	0.487	0.382
Water or sewage	0.951	0.908	0.984
HH size	6.36	6.88	5.95
	[3.21]	[3.53]	[2.87]
Child characteristcs			
Year of birth	1995	1995	1995
Gender (female)	0.503	0.511	0.497
If early shock	0.883	0.885	0.881
Early shocks (months)	5.09	5.11	5.08
,	[3.59]	[3.58]	[3.60]
Age on track	0.756	0.693	0.805
HS graduation	0.64	0.551	0.704
Icfes test score	44.40	43.81	44.73
	[5.55]	[5.43]	[5.60]
N (full sample group 1	321974	141052	180922

Note: Standard deviations of continuous variables in brackets. The full sample corresponds to children in Sisben group 1 and 2 born between 1988-2001 observed in the R-166 data

Table 3: Balance Checks, Observable Characteristics and Exposure to Rainfall Shocks

	Chils is female	HH with primary school	HH married	HH age	H with water or	H size
	Temate	SCHOOL	married	IIII age	sewage	II SIZE
Shock trim 1	0.00197	-0.00382	-0.00243	.0976427	0.00113	0.0233
	(0.00320)	(0.00314)	(0.00298)	(.07443)	(0.000807)	(0.0326)
Shock trim 2	0.00196	-0.000753	-0.00303	.0633789	-0.00122	0.0374*
	(0.00286)	(0.00321)	(0.00185)	(.1366941)	(0.00133)	(0.0215)
Shock trim 3	-0.000380	0.00408	0.000404	.0664728	-0.000754	0.00507
	(0.00382)	(0.00357)	(0.00257)	(0.06951)	(0.000922)	(0.0199)
Shock 0-3	0.0018043	0.0033108 *	-0.0016408	.0024679	-0.0010384	.0055678
	(.001087)	(.0018191)	(.0012663)	(0.04361)	(.0008051)	(.0133199)
N (RD optimal BW)	71,719	71,719	71,719	71.719	71,719	71,719

Robust standard errors in parentheses

Table 4: Effects of Rainfall Shocks on Human Capital

	I	Age on Trac	k	F	IS completion	n		Icfes Exam	
	(1)	(2)	(3)	(1)	(2)	(3)	(1)	(2)	(3)
Shock utero & 0-3	-0.00262***	-0.00333***	k	-0.0013**	-0.00201**		-0.0414***	-0.0425**	
	(0.000457)	(0.000737)		(0.00053)	(0.00082)		(0.0085)	(0.0196)	
Shock trim 1			0.000595			-0.00016			0.0831
			(0.00242)			(0.00305)			(0.0660)
Shock trim 2			0.000857			-0.00531			-0.0370
			(0.00240)			(0.00406)			(0.0685)
Shock trim 3			-0.00401**			0.00196			-0.164**
			(0.00164)			(0.00271)			(0.0648)
Shock 0-3			-0.00397***			-0.00220**			-0.0402*
			(0.000823)			(0.00088)			(0.0208)
N	321.974	71,719	71,719	168.156	36.354	36.354	113.549	23,927	23,927
R2	0.321	0.320	0.320	0.695	0.7	0.7	0.127	0.133	0.133
Mean (SD for Icfes)	0.75	0.75	0.75	0.66	0.65	0.65	4.5	4.5	4.5
Effect Size	-1.4%	-1.8%	-2.7%	-0.8%	-1.2%	-1.4%	-0.04 SD	-0.04 SD	-0.07 SD

Robust standard errors in parentheses

^{***} p<0.01, ** p<0.05, * p<0.1

^{***} p<0.01, ** p<0.05, * p<0.1

Table 5: Effects of FeA on human capital outcomes

	Age on Track	HS completion	Icfes Exam
	(1)	(2)	(3)
fa family recipient	0.0238**	0.05034***	0.810*
	(0.0116)	(0.01935)	(0.434)
N	72,391	36.916	24,289
Mean (SD for Icfes)	0.75	0.65	4.5
Effect Size	3.2%	7.7%	0.18 SD

Robust standard errors in parentheses $\,$

Table 6: Rainfall shocks are not associated with eligibility to FeA

	CCT eligible	Distance to cutoff
Shock trim 1	0.000997	0.00435
	(0.00482)	(0.0120)
Shock trim 2	0.00124	-0.00725
	(0.00359)	(0.00887)
Shock trim 3	-9.88e-05	-0.00252
	(0.00447)	(0.0121)
Shock 0-3	.0002049	.0009817
	(0.00221)	(0.00619)
N (RD optimal BW)	71,719	71,719

Robust standard errors in parentheses

^{***} p<0.01, ** p<0.05, * p<0.1

^{***} p<0.01, ** p<0.05, * p<0.1



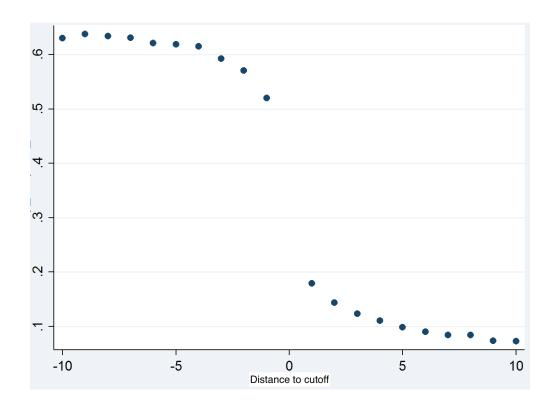


Table 7: The interaction between early life rainfall shocks and FeA

		•	Age on Track	14			HS completion	pletion	
	(1)	(2)	(3)	(4)	(5)	(1)	(2)	(3)	(4)
FoA recinient	**68600	**68600	0.0196	0.0995**	0.0135	***51500	0.0514***	0.0478**	0.0495**
	(0.0113)	(0.0113)	(0.0139)	(0.0113)	(0.0134)	(0.0200)	(0.0199)	(0.0231)	(0.0223)
Shock utero & 0-3	-0.00334***		-0.00411***		`	-0.00184**		-0.00217**	
	(0.000736)		(0.000769)			(0.000795)		(0.00107)	
Shock trim 1		0.000440		0.000356	0.000390		3.66e-05		3.25e-05
		(0.00234)		(0.00232)	(0.00231)		(0.00305)		(0.00305)
Shock trim 2		0.000998		0.000986	0.000942		-0.00477		-0.00478
		(0.00237)		(0.00238)	(0.00237)		(0.00394)		(0.00394)
Shock trim 3		-0.00396**		-0.00882***	-0.00838***		0.00252		0.00251
		(0.00162)		(0.00295)	(0.00313)		(0.00272)		(0.00269)
Shock 0-3		-0.00399***		-0.00399***	-0.00456***		-0.00208**		-0.00229*
		(0.000820)		(0.000824)	(0.000795)		(0.000861)		(0.00120)
Shock utero & 0-3XFeA			0.00269**					0.00112	
			(0.00131)					(0.00278)	
Shock trim 1 X FeA				0.0175**	0.0157*				
				(0.00830)	(0.00900)				
Shock 0-3 X FeA					0.00195				0.0007
					(0.00163)				(0.00301)
Z	71,719	71,719	71,719	71,719	71,719	36,354	36,354	36,354	36,354
Mean (SD for Icfes)	0.75	0.75	0.75	0.75	0.75	0.65	0.65	0.65	0.65
Effect (Shock=Y, CCT=N)	-1.8%	-2.7%	-1.6%	-3.3%	-3.5%	-1.1%	-1.3%	-1.3%	-1.4%
Effect (Shock=N, CCT=Y)	3.9%	3.9%	No sig	3.0%	No sig	7.9%	7.9%	7.4%	2.6%
Effect (Shock=Y, CCT=Y)	2.1%	1.2%	%9:0-	1.4%	-2.0%	88.9	89.9	80.9	6.2%
Robust standard errors in parentl									

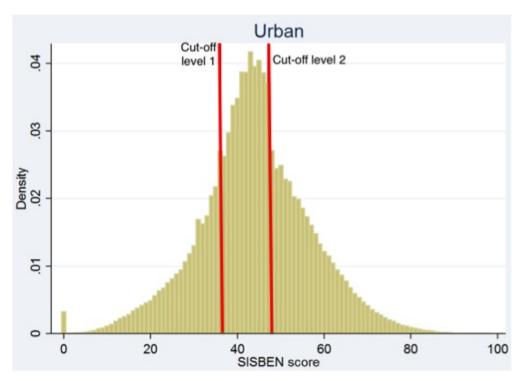
Robust standard errors in parentl *** p<0.01, ** p<0.05, * p<0.1

			Icfes Exam		
	(1)	(2)	(3)	(4)	(2)
FeA recipient	0.815*	0.814*	0.647	0.772*	0.637
	(0.440)	(0.440)	(0.452)	(0.439)	(0.446)
distance_cutoff (left)	0.144**	0.144**	0.145***	0.145***	0.145***
	(0.0550)	(0.0549)	(0.0553)	(0.0551)	(0.0552)
distance_cutoff (right)					
Shock utero & 0-3	-0.0408*		-0.0555**		
	(0.0216)		(0.0262)		
Shock trim 1		0.0815		0.0814	0.0820
		(0.0650)		(0.0654)	(0.0652)
Shock trim 2		-0.0277		-0.0255	-0.0257
		(0.0870)		(0.0860)	(0.0861)
Shock trim 3		-0.156**		-0.243*	-0.251*
		(0.0751)		(0.129)	(0.128)
Shock 0-3		-0.0393*		-0.0386*	-0.0521*
		(0.0220)		(0.0221)	(0.0266)
Shock utero & 0-3XFeA			0.0537		
			(0.0709)		
Shock trim 1 X FeA				0.314	0.340
				(0.329)	(0.328)
Shock $0-3 \times \text{FeA}$					0.0485
					(0.0677)

Z	23,927	23,927	23,927	23,927	23,927
Mean (SD for Icfes)	4.5	4.5	4.5	4.5	4.5
Effect (Shock=Y, CCT=N)	-0.04 SD	$-0.07~\mathrm{SD}$	$-0.05~\mathrm{SD}$	-0.09 SD	-0,10 SD
Effect (Shock=N, CCT=Y)	0.18 SD	$0.18~\mathrm{SD}$	No sig	$0.17~\mathrm{SD}$	No sig
Effect (Shock=Y, CCT=Y)	$0.14~\mathrm{SD}$	0.11 SD		$0.08~\mathrm{SD}$	

Figure 5: Imprecise control over the SISBEN Score (Density)

Panel A: Urban



Panel B: Rural

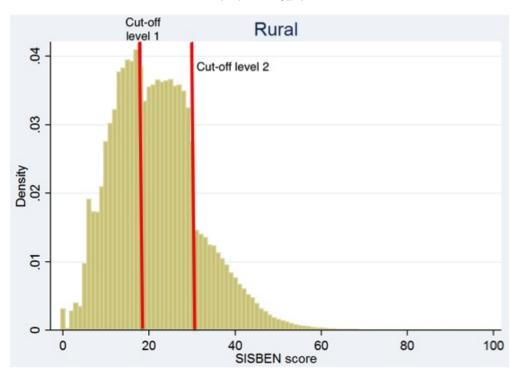
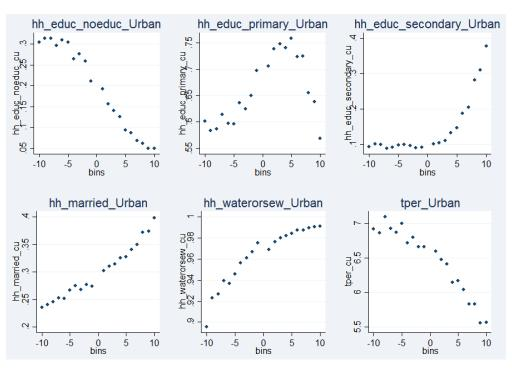
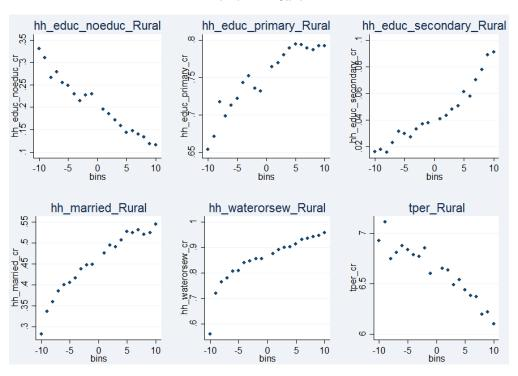


Figure 6: Socio-demographic characteristics around the cut-off

Panel A: Urban



Panel B: Rural



A Appendix

A.1 Robustness checks tables

Table A.1: Selective Mobility (I)

	Non-Movers	Movers
Household head of	haracteristic	S
Age	42.20	41.33
	[11.79]	[12.10]
Gender (female)	0.19	0.21
No education	0.20	0.20
Primary	0.70	0.70
Married	0.42	0.38
Cohabiting	0.39	0.41
Water or sewage	0.90	0.89
HH size	6.65	6.30
	[2.87]	[2.89]
Rural	0.54	0.58
N	179,209	76,804

Table A.2: Selective Mobility (II)

	Non-movers	Movers
Child characteristics		
Year of birth	1991	1991
Gender (female)	0.50	0.50
HS graduation	0.56	0.55
ICFES test score	42.80	43.21
	[4.49]	[4.63]
Rainfall shock Utero to age 3 (months)	3.97	4.01
	[3.52]	[3.42]
N	179,209	76,804

Table A.3: Effects of Rainfall Shocks on Mobility

	Moves
Rainfall Shocks (1-3 years before conception)	0.0006 [0.0007]
Rainfall Shocks Early childhood (Utero to age 3)	0.0004 [0.0007]
N	632,225

Table A.4: Effects of Rainfall Shocks on Fertility

		Timing (months)
Rainfall shocks 1 to 3 years before conception	0.0026 [0.0021]	1.040 [1.385]
Rainfall shocks - Utero & early childhood (0-3)	0.0032 [0.0022]	3.539 [1.867]
N	538,259	225,632

Table A.5: Effects of Rainfall Shocks on Survival (using Census 2005)

	Sex ratio	Cohort size
Rainfall shocks 1 to 3 years before conception	-0.0034* [0.0017]	
Rainfall shocks - Utero & early childhood (0-3)	0.0009 [0.0011]	-0.0118 [0.0328]
N	160,385	160,385

A.2 Additional tables

Table A.6: Effects of CCT on end of elementary school test scores

	Saber	
	grade 5	Icfes Exam
	(1)	(2)
fa_family_recipient	.3559 (0.279)	0.810* (0.434)
N	1.254	24,289
SD	1	4.5
Effect Size	0.356 SD	$0.18~\mathrm{SD}$

Robust standard errors in parentheses

^{***} p<0.01, ** p<0.05, * p<0.1